

DATA DASHBOARD JUNE 2021

POWERED BY INNOVATE MEMPHIS



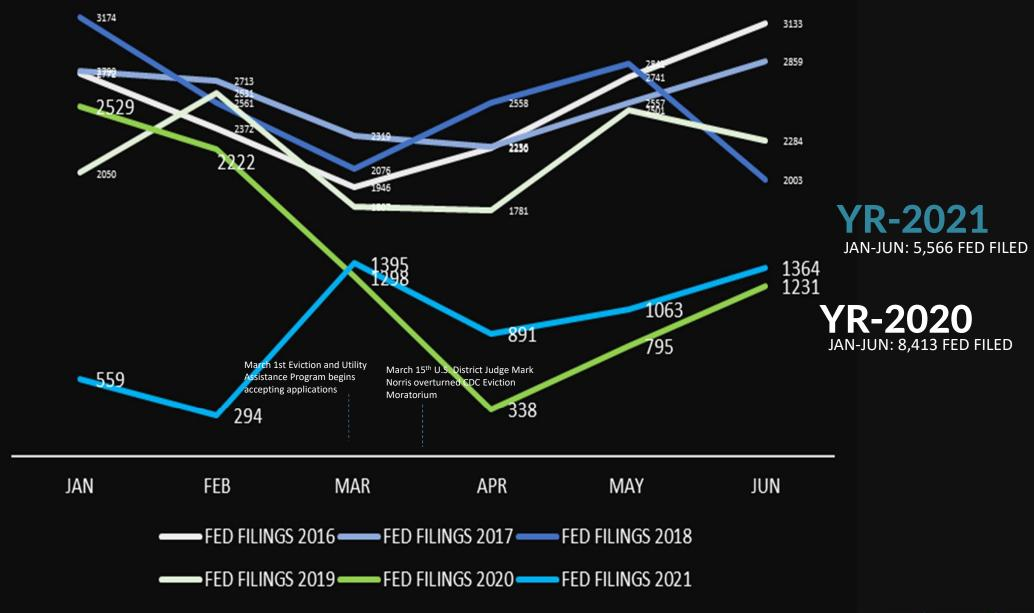


EVICTION COURT DATA

EVICTION COURT DATA

FED FILINGS 2016-2021: JAN TO JUN

SHELBY, COUNTY, TN

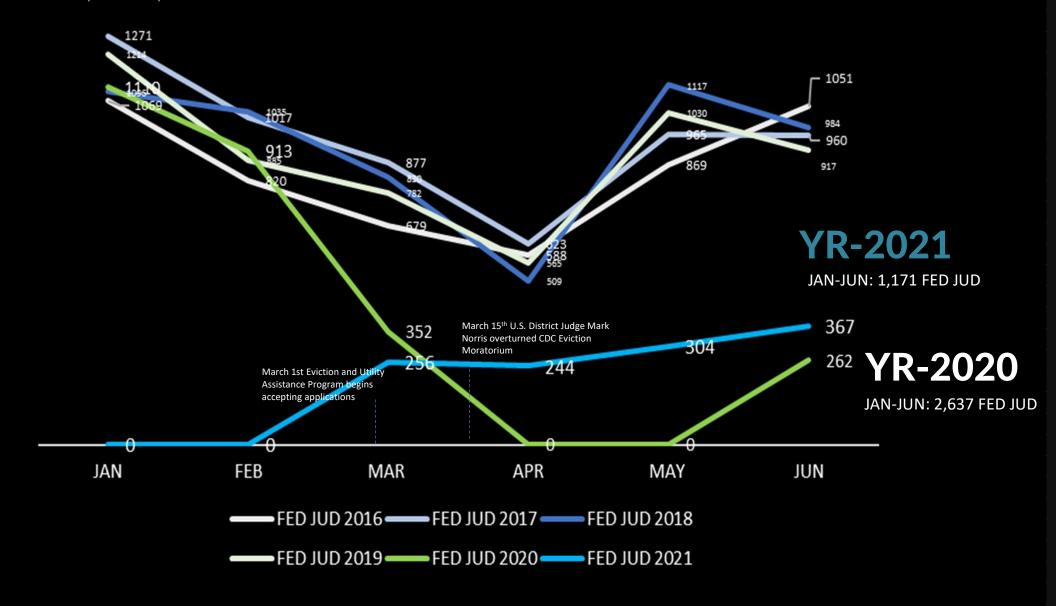




EVICTION COURT DATA

FED JUDGMENTS 2016-2021: JAN TO JUN

SHELBY, COUNTY, TN



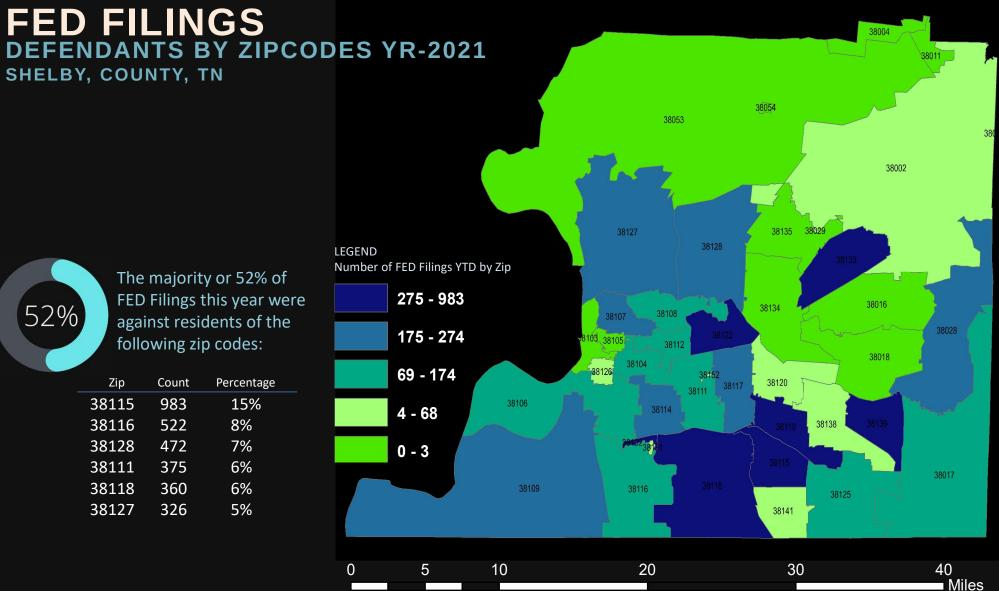


SHELBY, COUNTY, TN

52%

The majority or 52% of FED Filings this year were against residents of the following zip codes:

Zip	Count	Percentage
38115	983	15%
38116	522	8%
38128	472	7%
38111	375	6%
38118	360	6%
38127	326	5%





FED JUDGMENTS

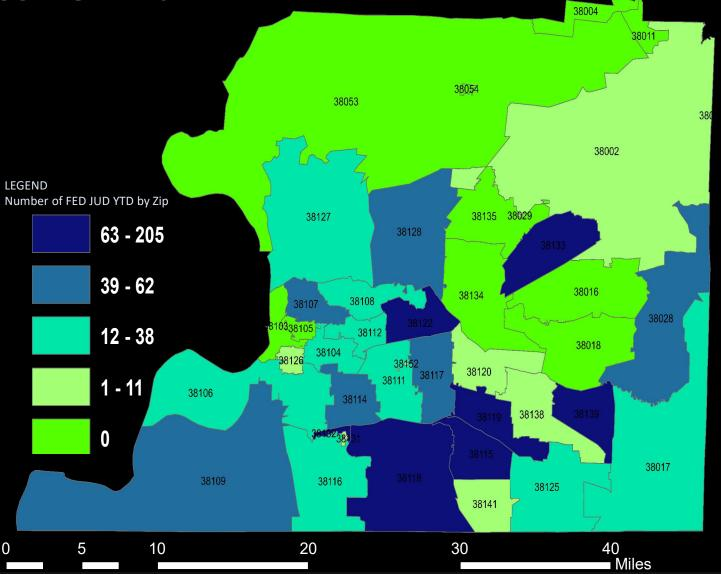
DEFENDANTSBY ZIP CODES YR-2021

SHELBY, COUNTY, TN

54%

The majority or 54% of Judgments this year were against residents of the following zip codes:

Zip	Count	Percentage
38115	205	15%
38116	130	10%
38111	99	7%
38127	78	6%
38128	77	6%
38134	74	5%
38118	69	5%



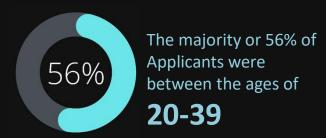




INTAKE DATA

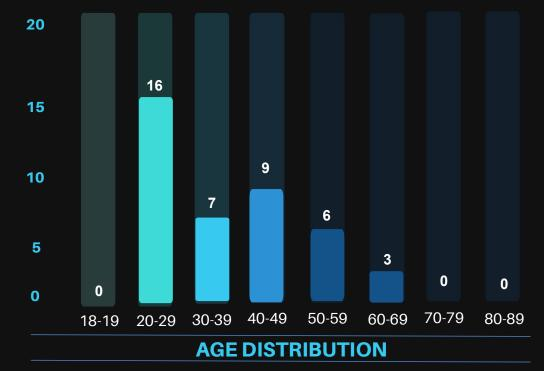
APPLICANT PROFILE

Total applicants JUN: 41









Data segment based on 99% percentile of applicants responding to intake question



APPLICANT PROFILE

PAST-DUE UTILITIES AND RENTS: JUNE

Average amount past-due on Utilities

DATA NOT AVAILABLE

Utilities past-due across all applicants

DATA NOT AVAILABLE

Average amount past-due on Rent

\$5,027

Rents past-due across all applicants

\$206K

APPLICANT ASSISTANCE REQUESTED: JUNE



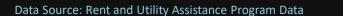
Utilities Only DATA NOT AVAILABLE



Rent Only 95.1%



Rent and Utilities 4.9%





PROGRAM PROFILE

Applicants: MONTH OF JUNE







Data segment based on 99% percentile of applicants responding to intake question

Total People Served: MONTH OF JUNE



Utilities

759



Rent

1,320



TOTAL

2,079





SETTLEMENT DATA

SETTLEMENT PROFILE

Total ERAP Funds Paid Month of June: \$4,949,627.48

ERAP Funds paid to Landlords MONTH OF JUNE

ERAP Funds paid to MLGW MONTH OF JUNE



\$4,580,195.67

\$369,431.81

The average amount of Rental Settlements
MONTH OF JUNE

\$3,469.84

The average amount of Utilities settlements: MONTH OF JUNE

\$486.73



SETTLEMENT PROFILE

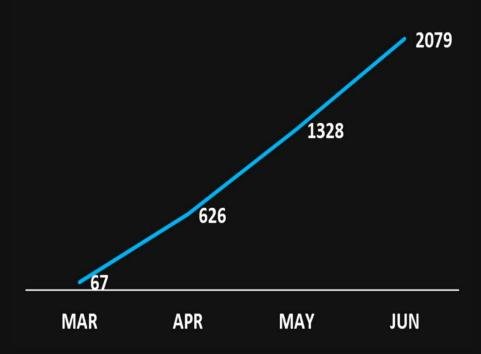
\$9.95M

ERAP FUNDS PAID BY JUNE 2021



ERAP FUNDS PAID BY MONTH

4,100PEOPLE ASSISTED BY JUNE 2021



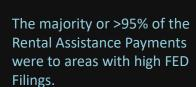
PEOPLE ASSISTED BY ERAP BY MONTH



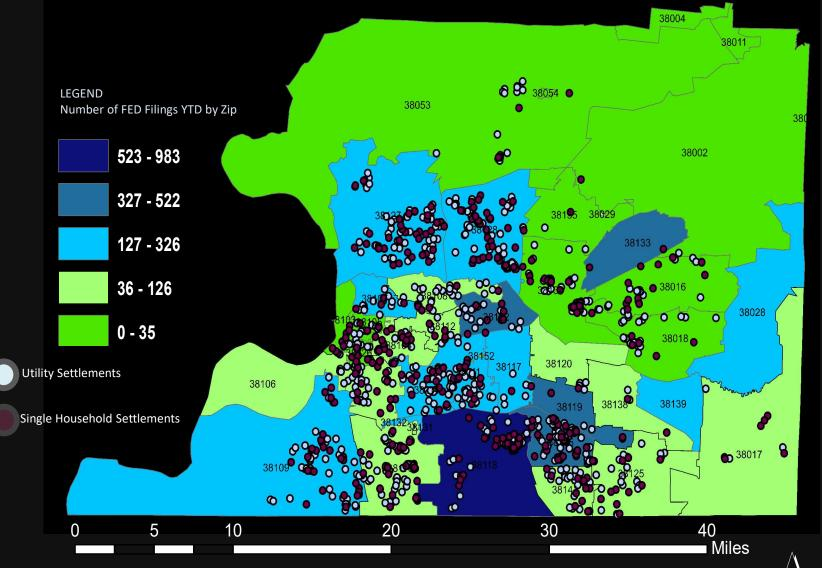
SETTLEMENT PROFILE

MAY: RENTAL ASSISTANCE PAYMENTS (SINGLE HOUSEHOLD) AS RELATED

TO FED FILINGS BY ZIP CODES YR-2021: SHELBY, COUNTY, TN



North, East and South Memphis



DATA DICTONARY

<u>FED Filing (Forced Entry Detainer Filing):</u> A Forcible Entry and Detainer Filing is an action that a landlord, or new property owner can take if the existing occupant refuses to leave after appropriate notice. This occupant could be either a tenant or original owner of property that was sold at a foreclosure or trustee's sale. Legal Action in Court to Evict a person or persons.

<u>FED Judgment(Forced Entry Detainer Judgment):</u> the statutory proceeding to regain possession of real property taken through a forcible entry and detainer, where as a presiding General Sessions Court Judge rules in favor of the plaintiff to regain possession of property.

<u>Bulk Settlement)</u>: Batch (bulk payments) a group of orders (payment orders and/or securities transfer orders) to be processed together. Beneficiary: a recipient of funds (payee) or securities. Depending on the context, a beneficiary can be a direct participant in a payment <u>system and/or a final recipient</u>.

Household: a house and its occupants regarded as a unit.

<u>Average Household:</u> Persons per household, or average household size, is obtained by dividing the number of persons in households by the number of households (or householders)

Median Age: Median age is the age that divides a population into two numerically equally sized groups; that is, half the people are younger than this age and half are older. It is a single index that summarizes the age distribution of a population.