

DATA DASHBOARD MAY 2021

POWERED BY INNOVATE MEMPHIS



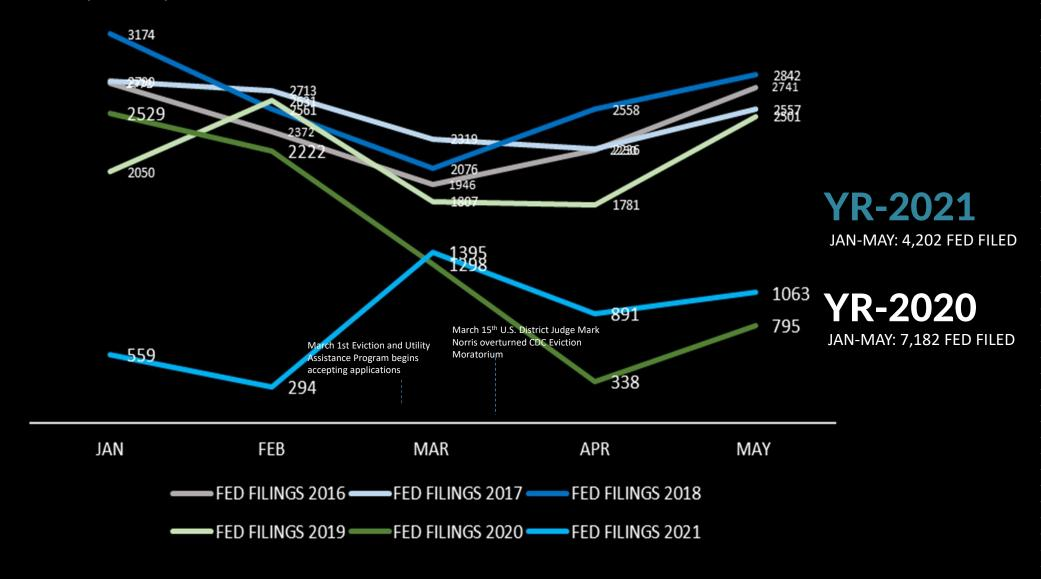


EVICTION COURT DATA

EVICTION COURT DATA

FED FILINGS 2016-2021: JAN TO MAY

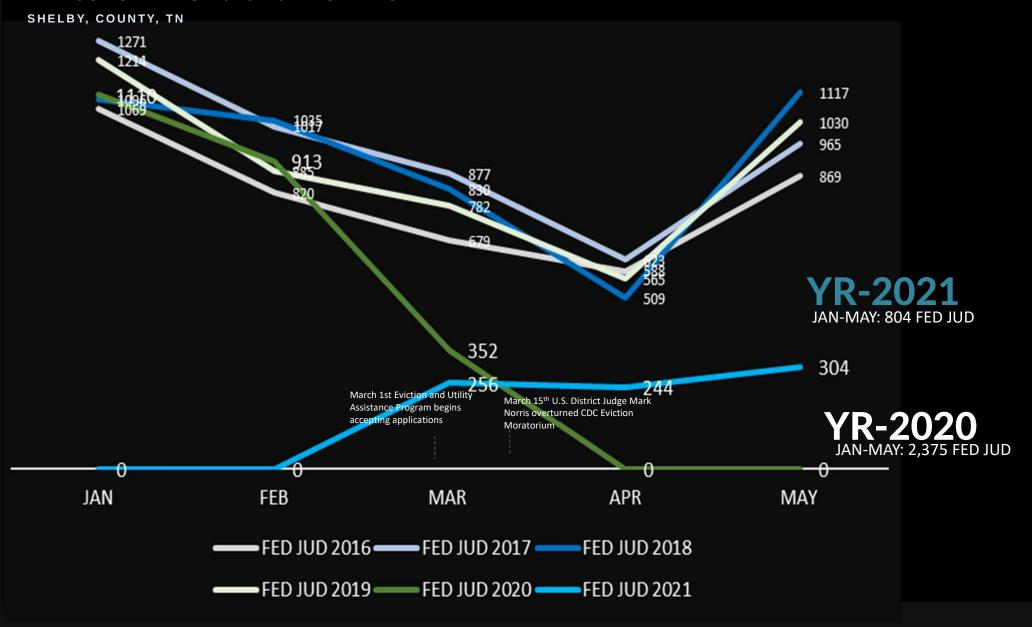
SHELBY, COUNTY, TN





EVICTION COURT DATA

FED JUDGMENTS 2016-2021: JAN TO MAY





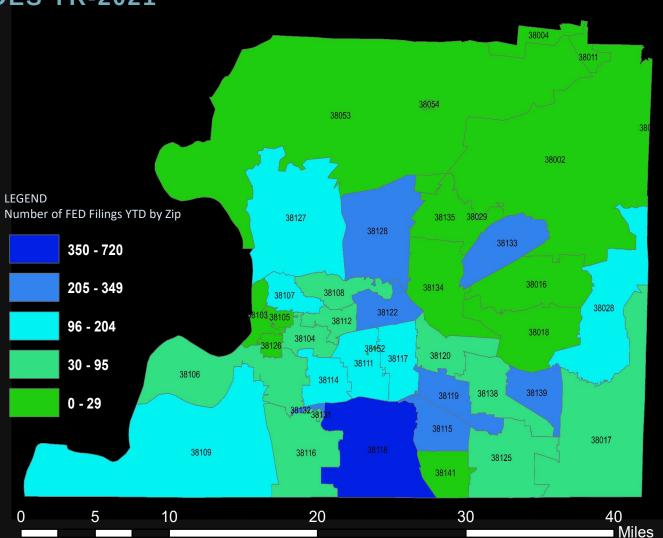
FED FILINGS
DEFENDANTS BY ZIPCODES YR-2021

SHELBY, COUNTY, TN

52%

The majority or 52% of FED Filings this year were against residents of the following zip codes:

Zip	Count	Percentage
38116	720	14.9%
38115	349	7.2%
38128	330	6.8%
38118	310	6.4%
38139	306	6.3%
38122	247	5.1%
38133	247	5.1%





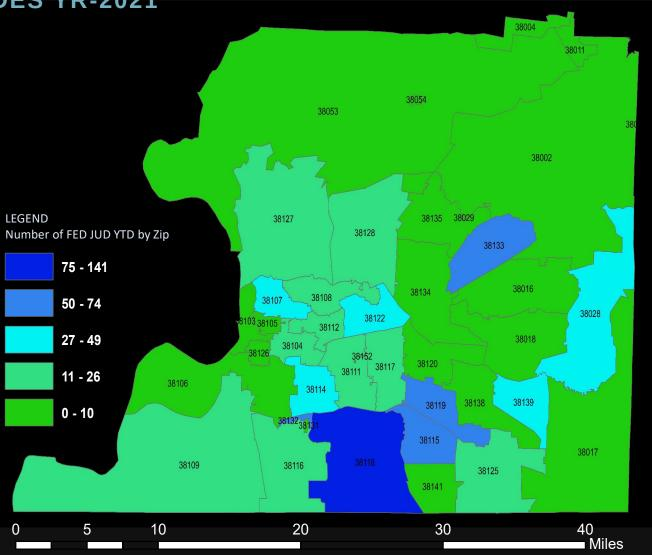
FED JUDGMENTS DEFENDANTSBY ZIP CODES YR-2021

SHELBY, COUNTY, TN

56%

The majority or 56% of Judgments this year were against residents of the following zip codes:

Zip	Count	Percentage
38115	141	16.2%
38116	74	8.5%
38111	68	7.8%
38128	58	6.6%
38127	57	6.5%
38109	49	5.6%
38118	40	4.6%







INTAKE DATA

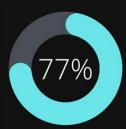
APPLICANT PROFILE

Total applicants MAY: 2,389



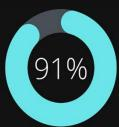
The majority or 69% of Applicants were between the ages of

20-39



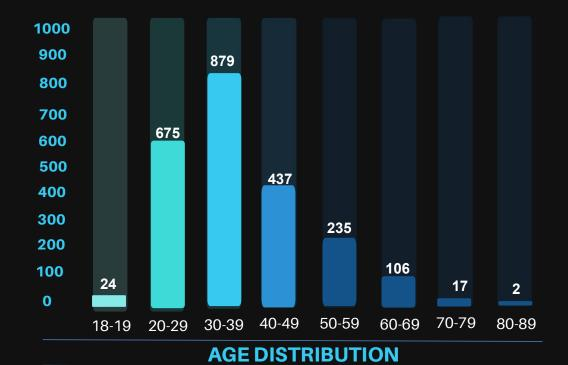
The majority or 77% of Applicants were

Female



The majority or 91% of Applicants were

Black-African American



Data segment based on 99% percentile of applicants responding to intake question





Average Household Size per Applicant

3.3



Applicants with children under the age of 18

1,122



Average number of children in Household per applicant

1.2

APPLICANT PROFILE

PAST-DUE UTILITIES AND RENTS: MAY

Average amount past-due on Utilities

\$906

Utilities past-due across all applicants

\$1.1Million

Average amount past-due on Rent

\$3,022

Rents past-due across all applicants

\$5.8Million

APPLICANT ASSISTANCE REQUESTED: MAY



Utilities Only

14.65%



Rent Only

43.78%



Rent and Utilities

41.56%



PROGRAM PROFILE

Applicants: MONTH OF MAY







Data segment based on 99% percentile of applicants responding to intake question

Total People Served: MONTH OF MAY



Utilities

641



Rent

687



TOTAL

1,328





SETTLEMENT DATA

SETTLEMENT PROFILE

Total ERAP Funds Paid Month of May: \$3,595,546.64

ERAP Funds paid to Landlords MONTH OF MAY

ERAP Funds paid to MLGW MONTH OF MAY



\$2,810,179.09

\$785,367.55 ©

The average amount of Rental Settlements

MONTH OF MAY

\$4,090.51

The average amount of Utilities settlements: MONTH OF MAY

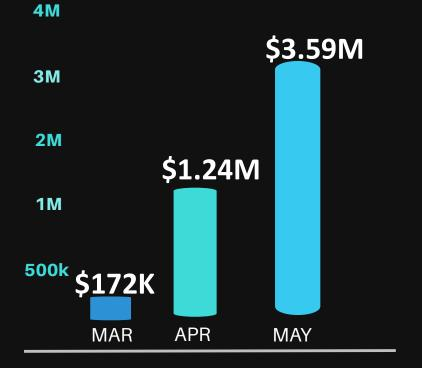
\$1,225.22



SETTLEMENT PROFILE

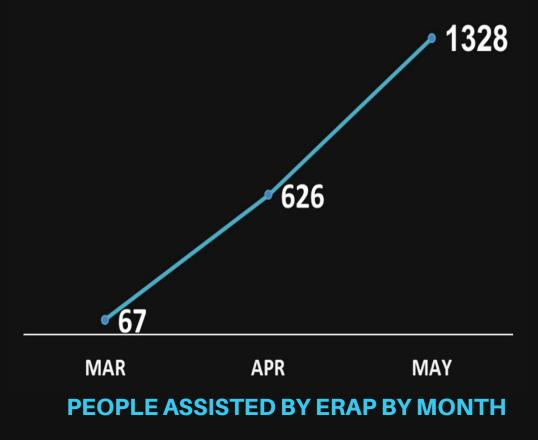
\$5.01M

ERAP FUNDS PAID BY MAY 2021



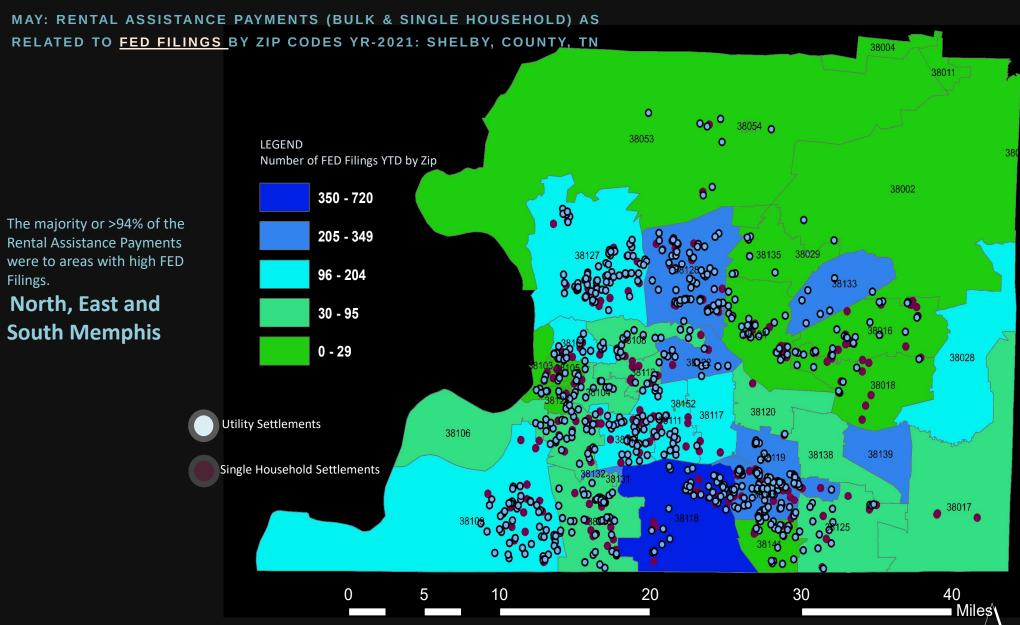
ERAP FUNDS PAID BY MONTH

2,021
PEOPLE ASSISTED BY MAY 2021





SETTLEMENT PROFILE



DATA DICTONARY

<u>FED Filing (Forced Entry Detainer Filing):</u> A Forcible Entry and Detainer Filing is an action that a landlord, or new property owner can take if the existing occupant refuses to leave after appropriate notice. This occupant could be either a tenant or original owner of property that was sold at a foreclosure or trustee's sale. Legal Action in Court to Evict a person or persons.

<u>FED Judgment(Forced Entry Detainer Judgment):</u> the statutory proceeding to regain possession of real property taken through a forcible entry and detainer, where as a presiding General Sessions Court Judge rules in favor of the plaintiff to regain possession of property.

<u>Bulk Settlement)</u>: Batch (bulk payments) a group of orders (payment orders and/or securities transfer orders) to be processed together. Beneficiary: a recipient of funds (payee) or securities. Depending on the context, a beneficiary can be a direct participant in a payment <u>system and/or a final recipient</u>.

Household: a house and its occupants regarded as a unit.

<u>Average Household:</u> Persons per household, or average household size, is obtained by dividing the number of persons in households by the number of households (or householders)

Median Age: Median age is the age that divides a population into two numerically equally sized groups; that is, half the people are younger than this age and half are older. It is a single index that summarizes the age distribution of a population.