

DATA DASHBOARD APRIL 2021

POWERED BY INNOVATE MEMPHIS



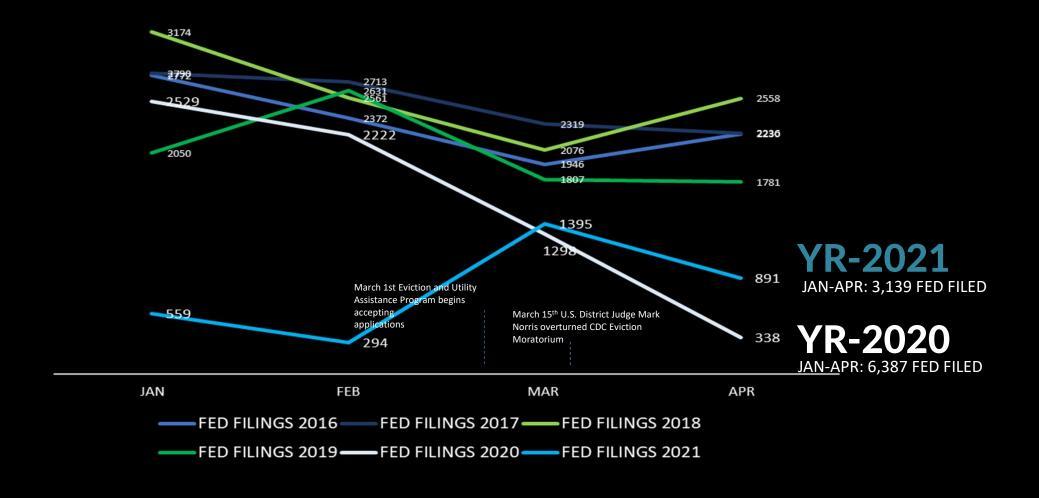


EVICTION COURT DATA

EVICTION COURT DATA

FED FILINGS 2016-2021: JAN TO APR

SHELBY, COUNTY, TN

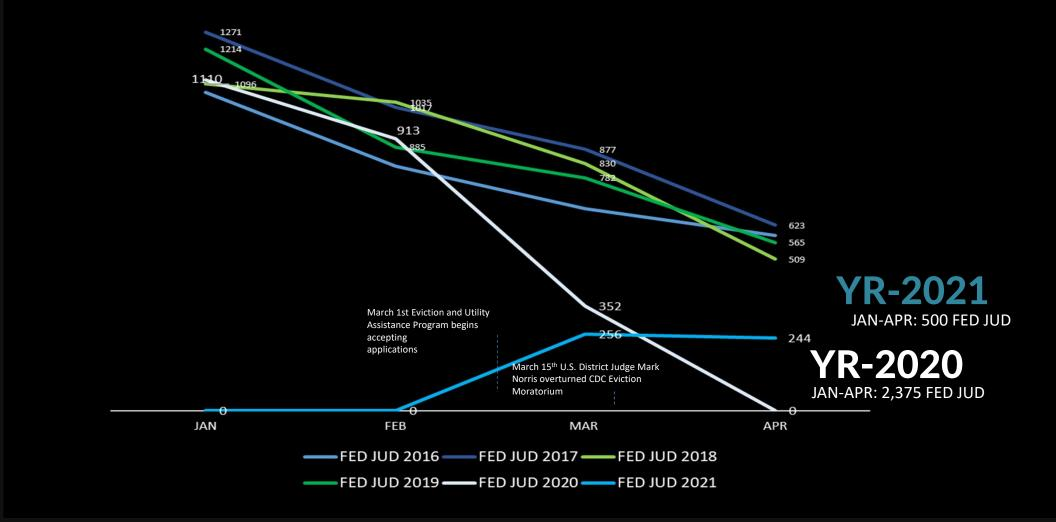




EVICTION COURT DATA

FED JUDGMENTS 2016-2021: JAN TO APR

SHELBY, COUNTY, TN





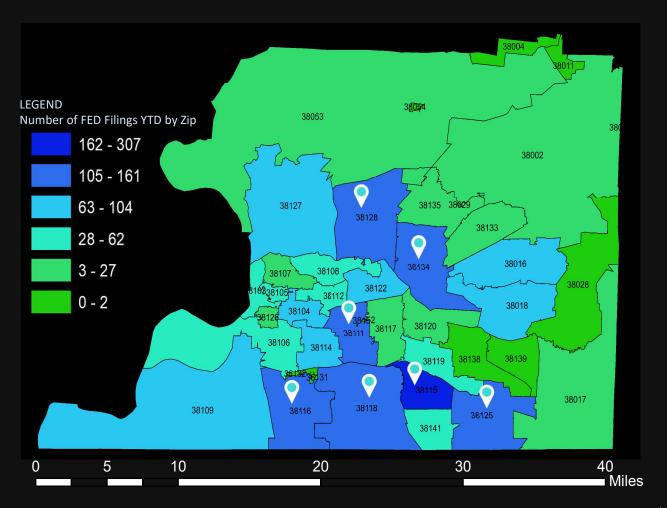
FED FILINGS DEFENDANTS BY ZIPCODES YR-2021

SHELBY, COUNTY, TN

53%

The majority or 53% of FED Filings this year were against residents of the following zip codes:

Zip	Count	Percentage
38115	307	13.9%
38116	161	7.3%
38128	157	7.1%
38111	148	6.7%
38118	148	6.7%
38125	125	5.6%
38134	125	5.6%





FED JUDGMENTS

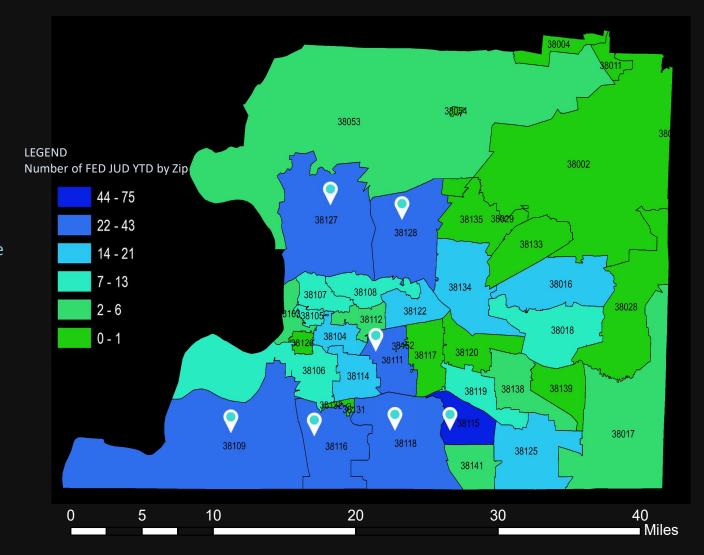
DEFENDANTSBY ZIP CODES YR-2021

SHELBY, COUNTY, TN

57%

The majority or 57% of Judgments this year were against residents of the following zip codes:

Zip	Count	Percentage
38115	75	16%
38116	43	9%
38128	30	7%
38127	29	6%
38118	28	6%
38111	27	6%
38109	26	6%



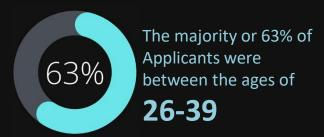


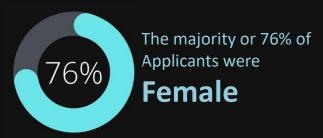


INTAKE DATA

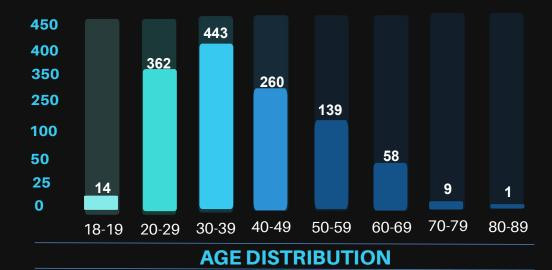
APPLICANT PROFILE

Total applicants APRIL: 1,310









Data segment based on 99% percentile of applicants responding to intake question



APPLICANT PROFILE

PAST-DUE UTILITIES AND RENTS: APRIL

Average amount past-due on Utilities

\$1,182

Utilities past-due across all applicants

\$539,294

Average amount past-due on Rent

\$2,925

Rents past-due across all applicants

\$3.2Million

APPLICANT ASSISTANCE REQUESTED: APRIL



Utilities Only 11%



Rent Only 46%



Rent and Utilities 43%



PROGRAM PROFILE

Applicants: MONTH OF APRIL







Data segment based on 99% percentile of applicants responding to intake question

Total People Served: MONTH OF APRIL



Utilities

243



Rent

383



Assistance (Rent & Utilities)

626





SETTLEMENT DATA

SETTLEMENT PROFILE

Amount Paid to Landlords
MONTH OF APRIL



\$1,099,588.34

The average amount of a Bulk settlement for Rent: MONTH OF APRIL

\$49,706

Total Bulk Settlements for Rent: MONTH OF APRIL

14

The average amount of a Single Household settlement for Rent:

MONTH OF APRIL

\$5,046

Total Single Household Settlements for Rent: MONTH OF APRIL

80

Amount Paid to MLGW MONTH OF APRIL



\$144,159.60

The average amount of Utilities settlement: MONTH OF APRIL

\$593

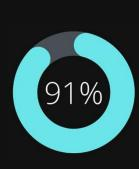
Total Settlements for Utilities: MONTH OF APRIL

243



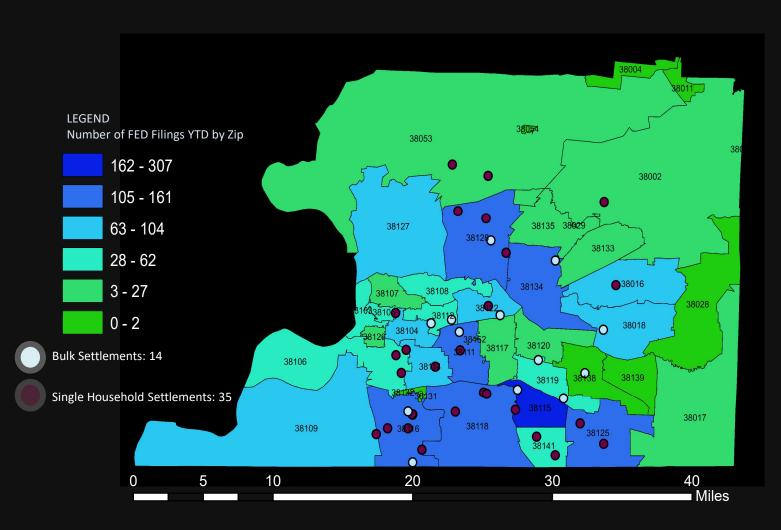
SETTLEMENT PROFILE

APRIL: RENTAL ASSISTANCE PAYMENTS (BULK & SINGLE HOUSEHOLD) AS RELATED TO <u>FED FILINGS</u> BY ZIP CODES YR-2021: SHELBY, COUNTY, TN



The majority or >91% of the Rental Assistance Payments were to areas with high FED Filings.

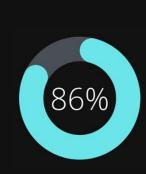
North, East and South Memphis





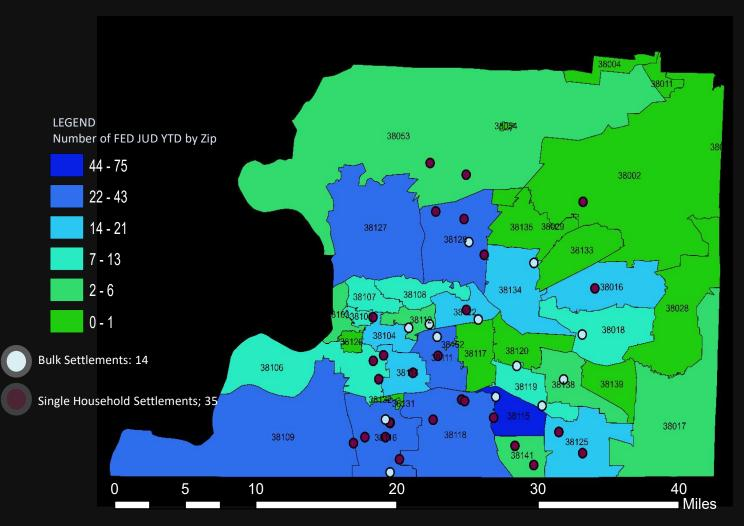
SETTLEMENT PROFILE

APRIL: RENTAL ASSISTANCE PAYMENTS (BULK& SINGLE HOUSEHOLD) AS RELATED TO <u>FED JUDGMENTS</u> BY ZIP CODES YR-2021: SHELBY, COUNTY, TN



The majority or >86% of the Rental Assistance Payments were to areas with high FED Judgments.

North, East and South Memphis





DATA DICTONARY

<u>FED Filing (Forced Entry Detainer Filing):</u> A Forcible Entry and Detainer Filing is an action that a landlord, or new property owner can take if the existing occupant refuses to leave after appropriate notice. This occupant could be either a tenant or original owner of property that was sold at a foreclosure or trustee's sale. Legal Action in Court to Evict a person or persons.

<u>FED Judgment(Forced Entry Detainer Judgment):</u> the statutory proceeding to regain possession of real property taken through a forcible entry and detainer, where as a presiding General Sessions Court Judge rules in favor of the plaintiff to regain possession of property.

<u>Bulk Settlement)</u>: Batch (bulk payments) a group of orders (payment orders and/or securities transfer orders) to be processed together. Beneficiary: a recipient of funds (payee) or securities. Depending on the context, a beneficiary can be a direct participant in a payment <u>system and/or a final recipient</u>.

Household: a house and its occupants regarded as a unit.

<u>Average Household:</u> Persons per household, or average household size, is obtained by dividing the number of persons in households by the number of households (or householders)

Median Age: Median age is the age that divides a population into two numerically equally sized groups; that is, half the people are younger than this age and half are older. It is a single index that summarizes the age distribution of a population.